

# 22-23 Climate Survey for Campus-based Staff

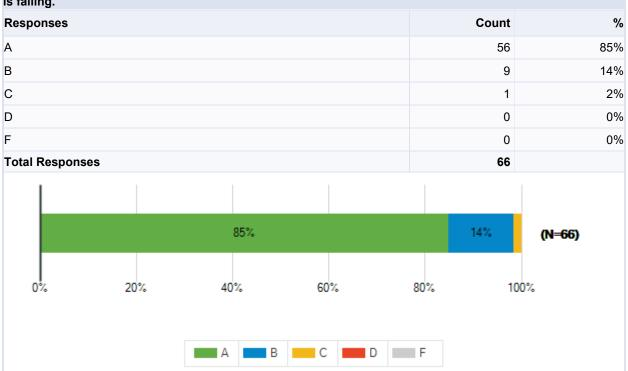
**Survey Results** 

### **Carter Elementary**

Lamar Consolidated ISD February 1 - 22, 2023



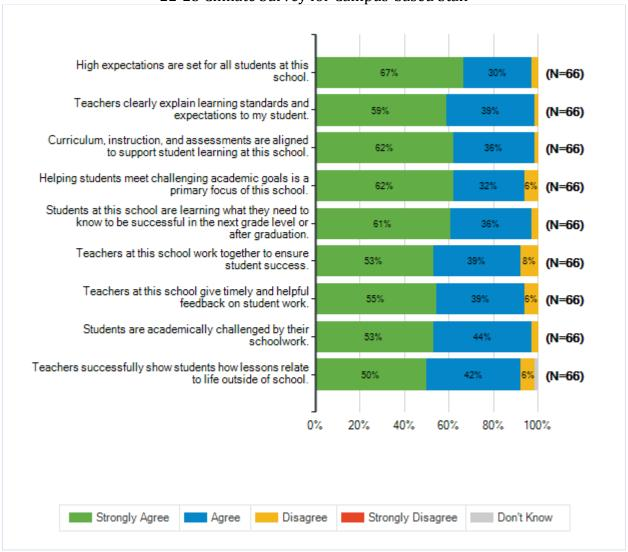
Students receive grades of A, B, C, D or F to report the quality of their work. What grade would you give the overall quality of the education at your school? On this scale, A represents outstanding, C is average and F is failing.



### How strongly do you agree or disagree with each of the following statements?

Below are statements about the quality of education your students receive at this school. As you respond, please think about your experiences this school year.

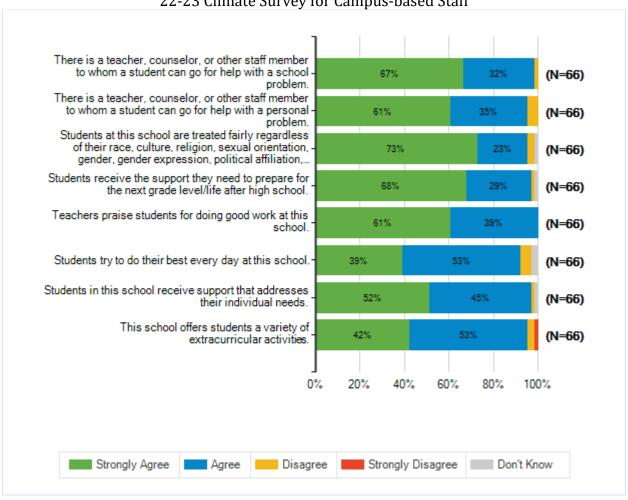
		Strongly Agree	Agree	Disagree	Strongly Disagree	Don't Know	Total Responses
	High expectations are set for	44	20	2	0	0	
(a)	High expectations are set for all students at this school.	67%	30%	3%	0%	0%	66
	Teachers clearly explain	39	26	1	0	0	
(b)	learning standards and expectations to my student.	59%	39%	2%	0%	0%	66
	Curriculum, instruction, and assessments are aligned to	41	24	1	0	0	
(c)	support student learning at this school.	62%	36%	2%	0%	0%	66
	Helping students meet	41	21	4	0	0	
(d)	challenging academic goals is a primary focus of this school.	62%	32%	6%	0%	0%	66
	Students at this school are learning what they need to	40	24	2	0	0	
(e)	know to be successful in the next grade level or after graduation.	61%	36%	3%	0%	0%	66
	Teachers at this school work	35	26	5	0	0	
(f)	together to ensure student success.	53%	39%	8%	0%	0%	66
	Teachers at this school give	36	26	4	0	0	
(g)	timely and helpful feedback on student work.	55%	39%	6%	0%	0%	66
	Students are academically	35	29	2	0	0	
(h)	challenged by their schoolwork.	53%	44%	3%	0%	0%	66
	Teachers successfully show	33	28	4	0	1	
(i)	students how lessons relate to life outside of school.	50%	42%	6%	0%	2%	66



### How strongly do you agree or disagree with each of the following statements?

Below are statements about the support students receive at school. As you respond, please think about your experiences this school year.

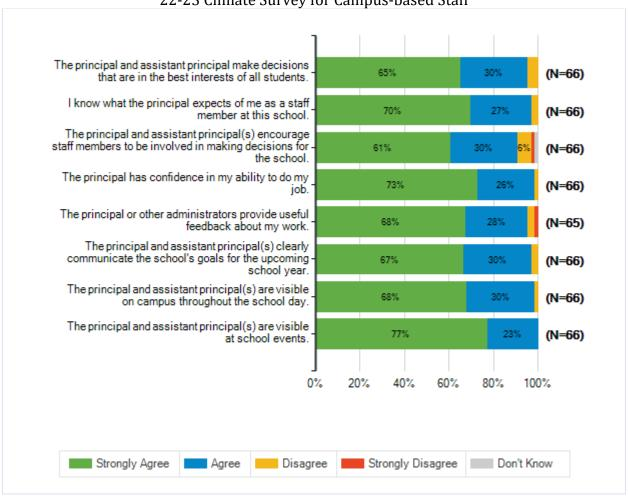
you	ır experiences this school ye	ar.					
		Strongly Agree	Agree	Disagree	Strongly Disagree	Don't Know	Total Responses
	There is a teacher, counselor, or other staff member to	44	21	1	0	0	
(a)	whom a student can go for help with a school problem.	67%	32%	2%	0%	0%	66
	There is a teacher, counselor, or other staff member to	40	23	3	0	0	
(b)	whom a student can go for help with a personal problem.	61%	35%	5%	0%	0%	66
	Students at this school are treated fairly regardless of their race, culture, religion, sexual orientation, gender, gender expression, political affiliation, physical appearance or ability.	48	15	2	0	1	
(c)		73%	23%	3%	0%	2%	66
	Students receive the support they need to prepare for the	45	19	1	0	1	
(d)	next grade level/life after high school.	68%	29%	2%	0%	2%	66
	Teachers praise students for	40	26	0	0	0	
(e)	doing good work at this school.	61%	39%	0%	0%	0%	66
	Students try to do their best	26	35	3	0	2	
(f)	every day at this school.	39%	53%	5%	0%	3%	66
	Students in this school receive support that	34	30	1	0	1	
(g)	addresses their individual needs.	52%	45%	2%	0%	2%	66
	This school offers students a	28	35	2	1	0	
(h)	variety of extracurricular activities.	42%	53%	3%	2%	0%	66

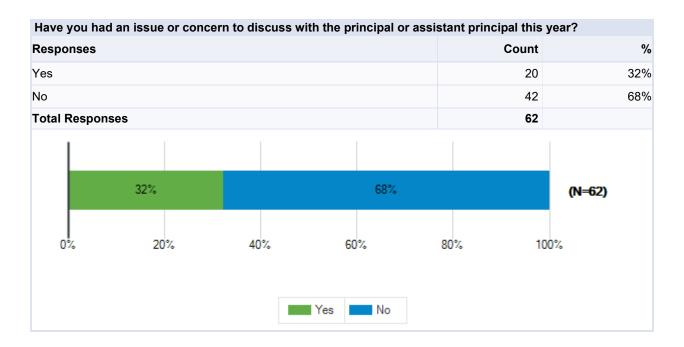


### How strongly do you agree or disagree with each of the following statements?

Below are statements related to your school's leadership. As you respond, please think about your experiences this school year.

exp	periences this school year.						
		Strongly Agree	Agree	Disagree	Strongly Disagree	Don't Know	Total Responses
	The principal and assistant principal make decisions that	43	20	3	0	0	
(a)	are in the best interests of all students.	65%	30%	5%	0%	0%	66
	I know what the principal	46	18	2	0	0	
(b)	expects of me as a staff member at this school.	70%	27%	3%	0%	0%	66
	The principal and assistant principal(s) encourage staff (c) members to be involved in making decisions for the school.	40	20	4	1	1	
(c)		61%	30%	6%	2%	2%	66
	The principal has confidence	48	17	1	0	0	
(d)	in my ability to do my job.	73%	26%	2%	0%	0%	66
	The principal or other	44	18	2	1	0	
(e)	administrators provide useful feedback about my work.	68%	28%	3%	2%	0%	65
	The principal and assistant principal(s) clearly	44	20	2	0	0	
(†)	communicate the school's goals for the upcoming school year.	67%	30%	3%	0%	0%	66
	The principal and assistant principal(s) are visible on	45	20	1	0	0	
(g)	campus throughout the school day.	68%	30%	2%	0%	0%	66
	The principal and assistant	51	15	0	0	0	
(h)	principal(s) are visible at school events.	77%	23%	0%	0%	0%	66

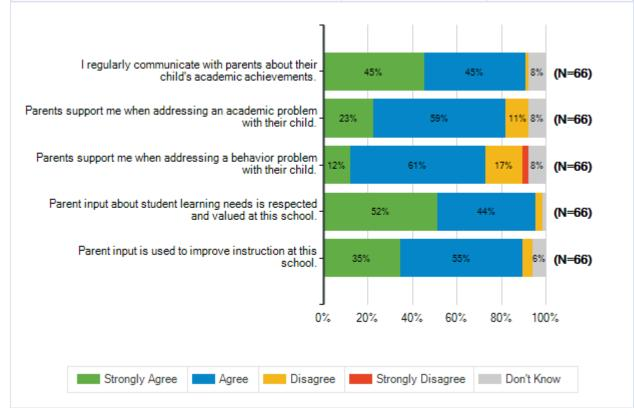




		Strongly Agree	Agree	Disagree	Strongly Disagree	Don't Know	Total Responses
	h h	17	2	1	0	0	
а)	he or she was available to talk to you.	85%	10%	5%	0%	0%	20
	he or she was courteous	17	3	0	0	0	
)	and listened to your concerns.	85%	15%	0%	0%	0%	20
	he or she responded to	18	2	0	0	0	
2)	your concerns in a professional manner.	90%	10%	0%	0%	0%	20
	he or she resolved your	12	7	1	0	0	
(b	he or she resolved your concerns.	60%	35%	5%	0%	0%	20
	he or she was cour	teous and lis	tened to your concerns.		85%		(N=20) (N=20)
	he or she respon		concerns in a onal manner.		90%	10%	N=20)
	he or sh	e resolved yo	our concerns	60%		35%	N=20)
			0%	s 20% 4	40% 60%	80% 100%	

# How strongly do you agree or disagree with each of the following statements? Below are statements related to family engagement. As you respond, please think about your experiences this school year.

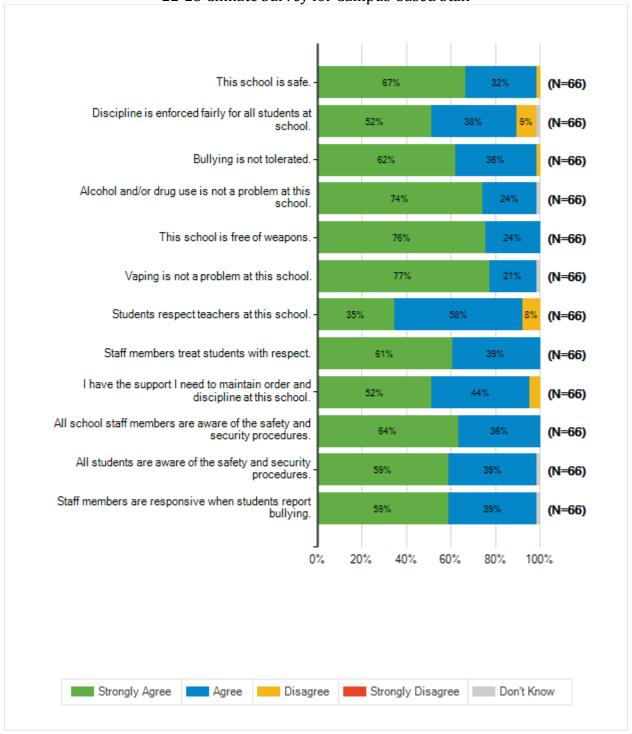
		Strongly Agree	Agree	Disagree	Strongly Disagree	Don't Know	Total Responses
	I regularly communicate with	30	30	1	0	5	
(a)	) parents about their child's academic achievements.	45%	45%	2%	0%	8%	66
	Parents support me when b) addressing an academic problem with their child.	15	39	7	0	5	
(b)		23%	59%	11%	0%	8%	66
	Parents support me when	8	40	11	2	5	
(c)	addressing a behavior problem with their child.	12%	61%	17%	3%	8%	66
	Parent input about student	34	29	2	0	1	
(d)	learning needs is respected and valued at this school.	52%	44%	3%	0%	2%	66
	Parent input is used to	23	36	3	0	4	
(e)	improve instruction at this school.	35%	55%	5%	0%	6%	66



How strongly do you agree or disagree with each of the following statements?

Below are statements related to safety and behavior. As you respond, please think about your experiences this school year.

this	s school year.						
		Strongly Agree	Agree	Disagree	Strongly Disagree	Don't Know	Total Responses
		44	21	1	0	0	
(a)	This school is safe.	67%	32%	2%	0%	0%	66
	Discipline is enforced fairly for	34	25	6	0	1	
(b)	all students at school.	52%	38%	9%	0%	2%	66
		41	24	1	0	0	
(c)	Bullying is not tolerated.	62%	36%	2%	0%	0%	66
	Alcohol and/or drug uso is not	49	16	0	0	1	
d)	Alcohol and/or drug use is not a problem at this school.	74%	24%	0%	0%	2%	66
	This school is free of	50	16	0	0	0	
(e)	weapons.	76%	24%	0%	0%	0%	66
	Vaping is not a problem at this school.	51	14	0	0	1	
(f)		77%	21%	0%	0%	2%	66
	04	23	38	5	0	0	
(g)	Students respect teachers at this school.	35%	58%	8%	0%	0%	66
	Staff mambara troot atudanta	40	26	0	0	0	
(h)	Staff members treat students with respect.	61%	39%	0%	0%	0%	66
	I have the support I need to	34	29	3	0	0	
(i)	maintain order and discipline at this school.	52%	44%	5%	0%	0%	66
	All school staff members are	42	24	0	0	0	
(j)	aware of the safety and security procedures.	64%	36%	0%	0%	0%	66
	All students are aware of the	39	26	0	0	1	
(k)	safety and security procedures.	59%	39%	0%	0%	2%	66
	Staff members are	39	26	0	0	1	
(I)	responsive when students report bullying.	59%	39%	0%	0%	2%	66



### How strongly do you agree or disagree with each of the following statements? Below are statements about how your school operates. As you respond, please think about your experiences this school year. **Strongly** Strongly Total **Agree** Disagree **Don't Know** Disagree **Agree** Responses 32 29 0 4 (a) My instructional materials are in good condition. 66 48% 44% 2% 0% 6% 2 2 I have the materials I need — 25 32 5 (b) such as textbooks, computers 66 38% 8% 3% 3% and visual aids — to 48% effectively teach my classes. 26 37 2 1 0 (c) My school is kept clean. 66 39% 0% 56% 3% 2% This school is well-34 30 0 0 maintained, with working air (d) conditioning and heat, 66 0% 0% 52% 45% 3% adequate lighting, and wellkept grounds. My instructional materials are in good condition. -48% (N=66)I have the materials I need - such as textbooks. computers and visual aids - to effectively teach my 38% (N=66)My school is kept clean. -39% 56% (N=66)This school is well-maintained, with working air conditioning and heat, adequate lighting, and-52% (N=66)well-kept grounds. 0% 20% 40% 60% 80% 100% Agree Strongly Agree Disagree Strongly Disagree Don't Know

### How strongly do you agree or disagree with each of the following statements? Below are statements related to faculty relations and support. As you respond, please think about your experiences this school year. **Strongly** Strongly Total Agree Disagree **Don't Know** Disagree **Agree** Responses 38 24 0 0 Collaboration is encouraged (a) among teachers and staff at 63 60% 38% 2% 0% 0% this school. 2 I feel respected and 44 17 0 0 (b) supported by the principal 63 and other administrators at 70% 3% 0% 0% 27% this school. 2 36 26 0 0 I feel respected and (c) supported by other teachers 64 56% 0% 41% 3% 0% at this school. 47 15 0 0 (d) I enjoy working at this school. $\overline{73\%}$ 64 23% 3% 0% 0% Collaboration is encouraged among teachers and staff 60% (N=63)at this school. I feel respected and supported by the principal and 70% (N=63)other administrators at this school. I feel respected and supported by other teachers at 56% (N=64)this school. I enjoy working at this school. 73% (N=64)0% 20% 40% 60% 80% 100% Strongly Agree Agree Disagree Strongly Disagree Don't Know

### How strongly do you agree or disagree with each of the following statements? Below are additional statements about staff support. As you respond, please think about your experiences this school year. **Strongly** Strongly **Total Agree** Disagree **Don't Know Agree** Disagree Responses 2 There is someone I can go to 38 24 0 1 (a) in my department/school to help me with a school 65 58% 37% 3% 0% 2% problem. 0 30 4 1 There is someone I can go to (b) in my school/district to help 66 47% 6% 0% 45% 2% me with a personal problem. 23 4 0 0 My principal/direct supervisor (c) interacts with me on a regular 66 59% 35% 6% 0% 0% basis. 36 27 0 0 (d) My principal/direct supervisor is available when needed. 66 55% 41% 5% 0% 0% 0 38 26 1 0 (e) I ask for help when I need it. 65 58% 40% 2% 0% 0% There is someone I can go to in my department/school 58% 37% (N=65)to help me with a school problem. There is someone I can go to in my school/district to 47% 45% (N=66)help me with a personal problem. My principal/direct supervisor interacts with me on a 59% (N=66)regular basis. My principal/direct supervisor is available when 55% 41% (N=66)needed. I ask for help when I need it. -58% 40% (N=65)

0%

Disagree

20%

40%

Strongly Disagree

60%

80%

Don't Know

100%

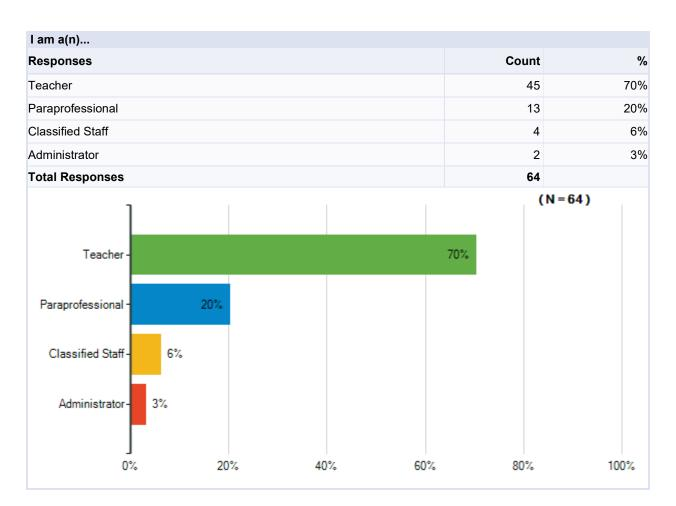
Strongly Agree

Agree

### How strongly do you agree or disagree with each of the following statements? Below are additional statements about the professional development you have received throughout your time with Lamar CISD. **Strongly** Strongly Total **Agree** Disagree **Don't Know** Disagree **Agree** Responses 21 41 0 0 LCISD offers quality (a) professional development 66 32% 62% 6% 0% 0% opportunities. I have been provided with professional development 30 33 2 0 0 (b) opportunities and/or training to meet the current 65 46% 51% 3% 0% 0% requirements and expectations of my job. 0 0 35 30 1 I feel prepared to meet the 66 needs of my students. 0% 0% 53% 45% 2% 31 30 3 1 1 I am provided resources to (d) meet the needs of my 66 47% 45% 5% 2% 2% students. LCISD offers quality professional development 32% 62% (N=66)opportunities. I have been provided with professional development opportunities and/or training to meet the current -46% 51% (N=65)requirements and expectations of my job. I feel prepared to meet the needs of my students. -53% 45% (N=66)I am provided resources to meet the needs of my 47% 45% (N=66)students. 0% 20% 40% 60% 80% 100% Strongly Agree Disagree Strongly Disagree Don't Know Agree

### **Overall Perceptions of Equity** Thinking about Lamar CISD, how strongly do you agree or disagree with each of the following statements? **Strongly** Strongly **Total** Agree Disagree **Don't Know** Agree Disagree Responses 35 2 29 0 0 All students have equitable (a) access and opportunity to 66 3% 53% 44% 0% 0% succeed. 24 29 3 0 10 The district distributes (b) resources equitably to all 66 36% 44% 5% 0% 15% schools in the district. The district equitably 37 24 1 1 3 represents students and (c) families of diverse 66 56% 36% 2% 2% 5% backgrounds. 37 22 0 3 (d) The district treats students equitably. 66 56% 33% 6% 0% 5% 33 0 2 26 Curriculum materials are 65 culturally diverse. 51% 40% 6% 0% 3% All students have equitable access and opportunity to 53% 44% (N=66)succeed. The district distributes resources equitably to all 36% 15% (N=66)schools in the district. The district equitably represents students and 56% 36% (N=66)families of diverse backgrounds. The district treats students equitably. -56% 33% (N=66)Curriculum materials are culturally diverse. -51% 40% (N=65)0% 20% 40% 60% 80% 100% Strongly Agree Agree Disagree Strongly Disagree Don't Know

### **Culture and Climate** Thinking about your school, how strongly do you agree or disagree with each of the following statements? Strongly Strongly Total Agree Disagree **Don't Know** Agree Disagree Responses School leaders and staff at 44 22 0 0 0 (a) my student's school are welcoming to families of all 66 33% 67% 0% 0% 0% cultures. School leaders and staff at 22 0 0 44 0 my student's school are 66 welcoming to families of all 67% 33% 0% 0% 0% economic backgrounds. School leaders and staff at 45 21 0 0 0 my student's school are welcoming to families of all 66 68% 32% 0% 0% 0% races/ethnicities. School leaders and staff at 43 23 0 0 0 my student's school are welcoming to families of all 66 65% 35% 0% 0% 0% religions. School leaders and staff at 45 21 0 0 0 my student's school are (e) welcoming to families who 66 68% 32% 0% 0% 0% speak languages other than English. School leaders and staff at my student's school are 67% (N=66)welcoming to families of all cultures. School leaders and staff at my student's school are 67% (N=66)welcoming to families of all economic backgrounds. School leaders and staff at my student's school are 68% (N=66)welcoming to families of all races/ethnicities. School leaders and staff at my student's school are 65% 35% (N=66)welcoming to families of all religions. School leaders and staff at my student's school are welcoming to families who speak languages other than -68% (N=66)English. 0% 20% 40% 60% 80% 100% Strongly Agree Agree Disagree Strongly Disagree Don't Know

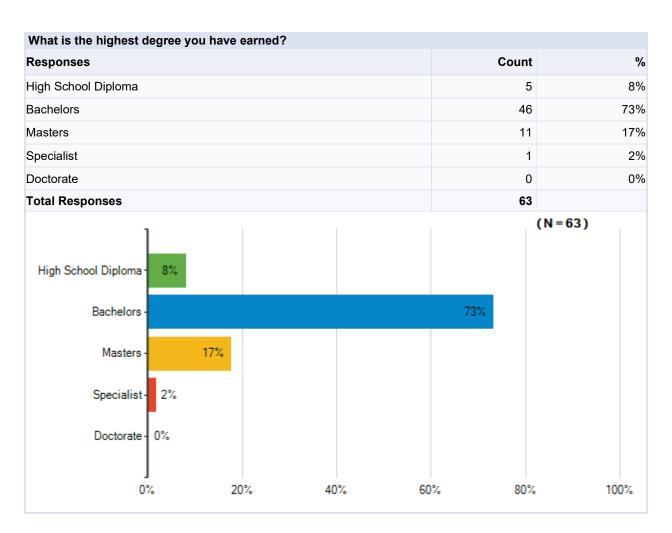


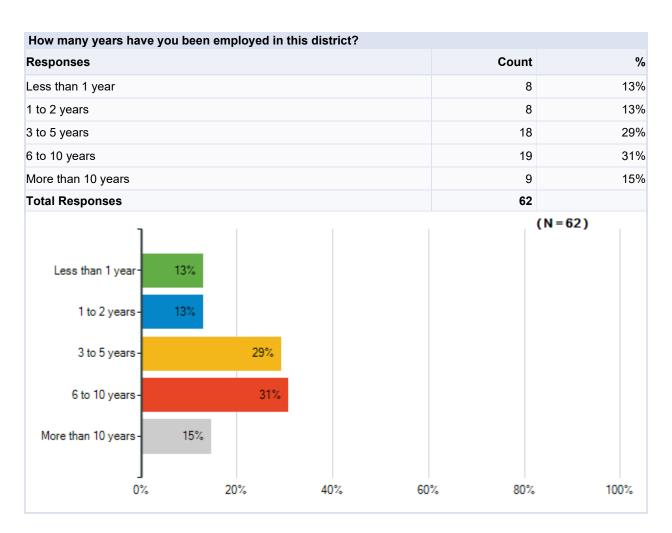
Responses				Count	9
Pre-Kindergarten				3	7%
Kindergarten				11	26%
Grade 1				11	269
Grade 2				9	219
Grade 3				13	319
Grade 4				11	269
Grade 5				10	249
Grade 6				0	09
Grade 7				0	0%
Grade 8				0	0%
Grade 9				0	0%
Grade 10				0	0%
Grade 11				0	0%
Grade 12				0	0%
Total Unique Responses				42	•
Total Responses				68	
Pre-Kindergarten - 7% Kindergarten - Grade 1 - Grade 2 - Grade 3 - Grade 4 - Grade 5 - Grade 6 - 0% Grade 7 - 0% Grade 8 - 0% Grade 9 - 0% Grade 10 - 0% Grade 11 - 0%	26% 26% 21% 31% 26% 24%			(N=4	2)
Grade 12 - 0% 0%	20%	40%	60%	80%	100%

**Note:** Multiple answers per participant possible. Percentages added may exceed 100 since a participant may select more than one answer for this question.

Responses				Count	%
Language Arts				24	57%
Mathematics				20	48%
Science				13	31%
Social Studies				14	33%
Foreign Languages				0	0%
Art, Music, Other Performing Arts				1	2%
Special Education				5	12%
English Language Learners				4	10%
Physical Education				1	2%
Career/Vocational				0	0%
Not Applicable				0	0%
Other (Please specify)				1	2%
Total Unique Responses				42	
Total Responses				83	
Language Arts  Mathematics Science Social Studies Foreign Languages  Art, Music, Other Performing Arts Special Education English Language Learners Physical Education Career/Vocational Not Applicable Other (Please specify)  2%	31%	48%	57%	( N = 4:	2)
0%	20%	40%	60%	80%	100%

**Note:** Multiple answers per participant possible. Percentages added may exceed 100 since a participant may select more than one answer for this question.





Responses	Count	%
Asian	2	3%
Native Hawaiian or Pacific Islander	0	0%
Black or African American	6	10%
Multi-Racial	4	7%
Hispanic or Latino	22	37%
White	25	42%
American Indian and Alaska Native	0	0%
Total Responses	59	(N=59)
Asian - Native Hawaiian or Pacific Islander - Black or African American- Multi-Racial- Hispanic or Latino-		